Evolution of Manipulated Behavior

Mauricio González-Forero^{1,2,*} and Sergey Gavrilets^{1,3}

Department of Ecology and Evolutionary Biology, University of Tennessee, Knoxville, Tennessee 37996;
 National Institute for Mathematical and Biological Synthesis (NIMBioS), University of Tennessee, Knoxville, Tennessee 37996;
 Department of Mathematics, University of Tennessee, Knoxville, Tennessee 37996

Submitted February 15, 2013; Accepted April 25, 2013; Electronically published August 20, 2013

ABSTRACT: Many social behaviors are triggered by social partners. For example, cells in a multicellular organism often become soma via extrinsically regulated differentiation, while individuals in a eusocial colony often become helpers via extrinsic caste determination. One explanation for social triggering is that it informs when it is beneficial to express the behavior. Alternatively, social triggering can represent manipulation where social partners partially or completely control the focal individual's behavior. For instance, caste determination in primitively eusocial taxa is typically accomplished via differential feeding or dominance hierarchies, suggesting some manipulation. However, selection would favor resistance if manipulation is detrimental to manipulated parties, and the outcome of the manipulation conflict remains intricate. We analyze the coevolution of manipulation and resistance in a simple but general setting. We show that, despite possible resistance, manipulated behavior can be established under less stringent conditions than spontaneous (i.e., nonmanipulated) behavior because of resistance costs. The existence of this advantage might explain why primitive eusocial behavior tends to be triggered socially and coercively. We provide a simple condition for the advantage of manipulated behavior that may help infer whether a socially triggered behavior is manipulated. We illustrate our analysis with a hypothetical example of maternal manipulation relevant to primitive eusociality.

Keywords: manipulation, resistance, evolutionary conflict, coevolution, altruism, indirect genetic effects.

Behaviors that affect the reproductive success of other individuals are often referred to as social (Hamilton 1964). The triggers of many social behaviors frequently do not lie within the performing individual or its abiotic environment, but in the individual's social partners. For example, in social insects, differential feeding executed by nurses frequently determines whether or not individuals develop as helpers (Wheeler 1986; Schwander et al. 2010). Similarly, in multicellular organisms, extracellular signaling performed by neighboring cells induces focal cells to differentiate into germ or soma (Extavour and Akam 2003;

Am. Nat. 2013. Vol. 182, pp. 439–451. © 2013 by The University of Chicago. 0003-0147/2013/18204-54486\$15.00. All rights reserved. DOI: 10.1086/671932

Pera and Tam 2010). Analogous socially triggered behaviors have been documented in slime molds (Gregor et al. 2010), plant-bacteria mutualisms (de Velde et al. 2010; Wang et al. 2010), biofilms (López et al. 2009), host-parasite interactions (Hughes et al. 2012; Adamo 2013); cooperatively breeding mammals (Rood 1980; Wasser and Barash 1983; Abbott 1984; French et al. 1984; Carter et al. 1986; Russell and Lummaa 2009), primitively and advanced eusocial taxa including mole rats (Wheeler 1986; Sherman et al.; 1991; Bennett et al. 1994; O'Donnell; 1998; Ramaswamy et al. 2004; Hanus et al. 2010; Smith et al. 2010*a*, 2010*b*; Suryanarayanan et al. 2011; Kamakura 2011); social trematodes (Kamiya and Poulin 2013), and other mammals, birds, and fishes (Koyama and Kamimura 2000; Hoover and Robinson 2007; Kustan et al. 2012).

There are at least three general evolutionary explanations for the occurrence of socially triggered social behavior. First, socially triggered behavior may allow for an optimal functioning at the group level (group optimality explanation; Oster and Wilson 1978; Schwander et al. 2010). Second, social triggering may inform the individual about when it is beneficial to express a particular social behavior (communication explanation; Dawkins and Krebs 1978; Bradbury and Vehrencamp 2011). For example, social interactions can inform helpers-to-be about high benefit-cost ratios or relatedness (West Eberhard 1975). These two explanations are closely related given a mathematical correspondence between group and individual selection (Queller 1992b; Frank 2012). The third explanation is that social triggering may constitute manipulation, where the social behavior is partly or completely under control of the triggering individual (Alexander 1974; Dawkins and Krebs 1978; Dawkins 1982; Krebs and Dawkins 1984). Under the first two explanations, social triggering is based on the reliability of information. When the triggering and triggered individuals conflict over the latter's social trait, there are incentives for the former to transmit unreliable information. The reception of unreliable information may cause the recipient to attend more reliable sources of information, such as intrinsic or abiotic factors. In this case, social behavior

^{*} Corresponding author; e-mail: mgonzal7@utk.edu.

would be expected to be preferentially determined by nonsocial factors. In particular, the social behavior would not be expected to be preferentially determined by differential feeding, aggression, punishment, and so forth. Among primitively eusocial taxa, conflict is often substantial, yet these forms of determination of social behavior are typical (Alexander et al. 1991). Hence, the group optimality and communication explanation may be insufficient to account for social triggering among primitively eusocial taxa. In contrast, these forms of social determination would be preferentially expected if social triggering is manipulation. However, there are least two perceived difficulties with manipulation as a source of social behavior.

Manipulation requires that individuals have the ability to control partially or completely another individual's behavior. The power to do this has been documented for a variety of agents, ranging from internal parasites to external social partners (Dawkins 1982; Moore 2002; Trivers 2011; Hughes et al. 2012; Adamo and Webster 2013). The mechanisms by which parasites manipulate host behavior have been identified in good detail for a number of cases (Hughes et al. 2012; Adamo and Webster 2013). In some cases, individuals (e.g., a wasp) may engage in secondorder manipulation by manipulating another individual (a caterpillar) to manipulate a third (a plant; Poelman et al. 2012). On the other end, external social partners may have the opportunity to canalize an individual's behavior (Byrne and Whitten 1988; de Waal 1998; Perry and Manson 2008), for example, via coercion, sensory exploitation, and deception (Clutton-Brock and Parker 1995; Holland and Rice 1998; Cézilly and Thomas 2012); asymmetric interactions or control of dominants over subordinates (Maynard Smith and Parker 1976; Vehrencamp 1983; Johnstone 2000; Shen and Reeve 2010); and conformity biases of individuals in groups with particular customs (Richerson and Boyd 2005; Whiten et al. 2005). The ability of agents to manipulate social partners has been further illustrated by an increasing number of observations of indirect genetic effects (i.e., the genetic influence on a social partner's phenotype; Wolf et al. 1998), which have been documented both in animals and nonanimals (Maestripieri and Mateo 2009; Uller et al. 2009; Genung et al. 2013).

Another key difficulty with manipulation is that it can lead to the evolution of resistance, which may limit or eliminate the expression of the manipulated behavior. The outcome of the evolutionary conflict between manipulating and manipulated parties is in general affected by a variety of factors including the costs paid by each party and life-history details (Trivers 1974; Blick 1977; Macnair and Parker 1978, 1979; Parker and Macnair 1978, 1979; Stamps et al. 1978; Harpending 1979; Parker 1985; Yamamura and Higashi 1992; Uller and Pen 2011). The evo-

lution of manipulation and/or resistance has been studied theoretically for specific types of dyadic interactions (e.g., host-parasite and male-female; Poulin 1994; Pagel et al. 1998; Robert et al. 1999; Gavrilets et al. 2001; Wenseleers et al. 2004; Lion et al. 2006; Gandon et al. 2009; Kawatsu 2013). Below we study the coevolution of manipulation and resistance in a general yet simple model that allows for rather arbitrary interactions. We consider manipulated behaviors that are performed solely by manipulated parties (e.g., helping) rather than being performed in concert between manipulated and manipulating parties (e.g., mating). First, we identify conditions under which manipulated behavior is established in the population despite the possible evolution of resistance. Then, we show that manipulated behavior can be established under less stringent conditions than spontaneous (i.e., nonmanipulated) behavior because of costs of resistance. This advantage of manipulated over spontaneous behavior may better explain "primitive" forms of social triggering of social behavior than common explanations in terms of spontaneous behavior. We obtain a condition that may help infer in specific cases whether a socially triggered behavior is manipulated rather than spontaneous.

Model

Fitness

We use techniques derived from the Price (1970) equation, and thus relatively few assumptions are necessary for the evolutionary analysis. We consider a population in which individuals can attempt to manipulate others to express a focal social behavior (e.g., helping or harming). In turn, manipulated individuals can resist by refraining from expressing the behavior. Individuals are, not necessarily permanently, in one of three states: in "manipulator" state (m), in "subject of manipulation" state (s), or in "target of manipulated behavior" state (t). A single individual can be a manipulator at one time and a target of manipulated behavior at another time. A manipulator m manipulates reachable subjects of manipulation s with probability p, which is assumed to be under control of the manipulator. A subject s of manipulation resists with probability q, which is assumed to be under control of the subject. We assume that an individual expresses the focal social behavior only when it is manipulated and acquiesces (i.e., it does not resist). Therefore, the probability that a subject s of manipulation expresses the focal behavior is $\varphi =$ P(1-q), where P is the average manipulation probability among the manipulators that can reach s. Thus, full resistance (a = 1) prevents the behavior from being expressed regardless of how large the manipulation probability P is. We study the coevolution of the population-average probabilities of manipulation p and resistance q.

When a manipulator m manipulates its subjects of manipulation, it pays a cost c_m of manipulation ($c_m \ge 0$). Letting 1 be the baseline fitness, the payoff for a manipulator is thus

$$w_m = p(1 - c_m) + (1 - p)$$

= 1 - $c_m p$. (1)

When a manipulated subject *s* acquiesces (which happens with probability 1-q), it pays a cost c_a of acquiescence $(c_a \ge 0)$. Alternatively, when it resists (which happens with probability q), it pays a cost c_r of resistance $(c_r \ge 0)$. Hence, the payoff for a subject of manipulation is

$$w_s = P(1 - q)(1 - c_a) + Pq(1 - c_r) + (1 - P)$$

$$= 1 - c_a P(1 - q) - c_r Pq.$$
(2)

Finally, a target t of manipulated behavior receives a fitness effect b (either positive or negative) from its acquiescing social partners. Let Q be the average resistance probability among the subjects of manipulation with which t interacts. Let Π be the average manipulation probability among the manipulators that can reach the subjects with whom t interacts. Then, the payoff for a target of manipulated behavior is

$$w_t = \Pi(1 - Q)(1 + b) + \Pi Q + (1 - \Pi)$$

$$= 1 + b\Pi(1 - Q).$$
(3)

We will make the simplifying assumption that costs of manipulation (c_m) and resistance (c_r) are constant and do not depend on the manipulation and resistance probabilities p and q.

Both manipulation and resistance are social behaviors. Evolutionary changes of social behaviors are affected by the correlation of the heritable component of the trait of the actor (i.e., the individual expressing the trait) with the heritable component of the actor's social partners (Hamilton 1970; Queller 1992a). This correlation can be measured in terms of the corresponding regression coefficient, which is customarily called relatedness. However, the correlation refers to phenomena broader than those covered by genealogical kinship (kin selection), as it can arise via other processes such as conditional response to partner's behavior, which is important for reciprocity (Queller 1985; Fletcher and Zwick 2006; Nowak 2006), variation among groups which is needed for group selection (Hamilton 1975; Grafen 1984; Frank 2012), and manipulation, punishment or partner choice (Queller 2011). In addition, heritability is here defined in a broad sense in that it need not be genetic, for example, as transmission of information from "parent" to "offspring" via social learning (Frank

1998). The techniques of Taylor and Frank (1996) and Frank (1997) allow one to easily obtain the effect of relatedness in this general sense, and hence we use them below. Using these methods, the model can also be applied to nongenetic evolution, which is relevant when considering cultural manipulation. In addition, these techniques can capture rather arbitrary life-history details without making them explicit, at the cost of a lack of specificity. Because genetic or life-history details will not be made explicit, the fitness for each state (j = m, s, t) must be weighted by each state's reproductive value (Taylor and Frank 1996; Frank 1998).

The reproductive value k_j of state j (= m, s, t) is the probability that individuals in the long-term future of the population descend from state-j individuals in the present ($\sum k_j = 1$). Then the fitness of a random individual is $w = \sum_j k_j w_j$ (Taylor and Frank 1996), which in our model becomes

$$w = 1 - k_{m}c_{m}p - k_{s}[c_{a}P(1-q) + c_{r}Pq] + k_{s}b\Pi(1-Q).$$
(4)

Resulting Dynamic Equations

We show in appendix A that, assuming no correlation between the traits, the rates of change in manipulation and resistance can be approximated as

$$\frac{dp}{d\theta} = \nu_p k_m h_p, \tag{5a}$$

$$\frac{dq}{d\theta} = v_q k_s h_q, \tag{5b}$$

where $dx/d\theta$ denotes the derivative of x (= p, q) with respect to time, v_p and v_q are the corresponding additive genetic variances, and

$$h_p = br_{tm}(1-q) - r_{sm}[c_a(1-q) + c_r q] - c_m,$$
 (6a)

$$h_a = -p[br_{rs} - (c_a - c_r)].$$
 (6b)

The quantities h_p and h_q represent the inclusive fitness effects (selection gradients) of manipulation and resistance. The quantities r_{ji} give the life-for-life relatedness of actor i to recipient j (Hamilton 1972). For manipulation (eq. [6a]) the actors are manipulators (i = m), while for resistance (eq. [6b]) the actors are subjects (i = s). For both manipulation and resistance, the recipients are subjects and targets (j = s, t). These social interactions are described in figure 1. The inclusive fitness effect h of a trait gives the sum of fitness effects for recipients of the trait weighted by the corresponding relatedness of actor toward recipients. It will be important to keep in mind

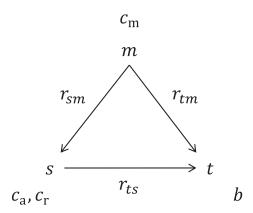


Figure 1: Relatednesses among social partners and their corresponding payoffs. At a given time, individuals are either manipulators (m), subjects of manipulation (s), or targets of manipulated behavior (t). Arrows correspond to the life-for-life relatedness r_{ji} of actor i to recipient j. A manipulator m can at another time be a target t of manipulated behavior, in which case $r_{tm} = 1$. Also indicated are the payoffs for each state: manipulators m pay the cost c_m of manipulation, subjects of manipulation s pay either the cost c_n of acquiescence or the cost c_r of resistance, and targets of manipulated behavior t receive a fitness effect b from acquiescing subjects.

that relatednesses *r* can be negative (Hamilton 1970). Negative relatedness occurs when actors are less related to recipients than is a random individual in the population (Gardner and West 2004; West and Gardner 2010). In particular, relatedness is negative when actors are less related to recipients than to bystanders that are affected by the interaction (Lehmann et al. 2006; West and Gardner 2010), which will be relevant for a particular case below.

In the inclusive fitness effect of manipulation (eq. [6a]), the first term is the relatedness of manipulators toward targets (r_{tm}) times the probability of subjects' acquiescence (1-q) times the fitness effect (b) on targets of manipulated behavior. The second term is the relatedness of manipulators toward subjects of manipulation (r_{sm}) times the expected fitness effect for subjects of manipulation $\{-[c_a(1-q)+c_rq]\}$. The third term is the direct fitness effect for manipulators $(-c_m)$ which is weighted by the relatedness of manipulators toward themselves (i.e., 1). The inclusive fitness effect of resistance (eq. [6a]) can be seen as the negative of the inclusive fitness effect of acquiescence. The latter is the probability of manipulation p times a factor involving the following terms. The first term is the relatedness of subjects of manipulation toward targets (r_t) times the fitness effect (b) on targets of manipulated behavior. The second term is the direct effect of acquiescence on subjects of manipulation $(-(c_a - c_r))$, weighted by the relatedness of subjects of manipulation

toward themselves (i.e., 1). The direct effect of acquiescence can be positive despite positive costs (when $c_r > c_a$).

To analyze the coevolutionary dynamics in our model, it is helpful to write the selection gradients h_p and h_q (eqq. [6]) as

$$h_{p} = M_{0} - qM, \tag{7a}$$

$$h_a = pR. (7b)$$

where

$$M_0 = br_{tm} - r_{sm}c_a - c_m,$$
 (8a)

$$M = br_{tm} - r_{sm}(c_a - c_r),$$
 (8b)

$$R = -[br_{ts} - (c_{a} - c_{r})]. \tag{8c}$$

Term M_0 is the selection gradient for manipulation when resistance is absent, M is the reduction in the selection gradient for manipulation from M_0 when resistance is full, and R is proportional to the selection gradient for resistance. It follows that manipulation is disfavored with full resistance (i.e., $M_0 - M < 0$) if manipulators' relatedness to subjects is sufficiently high (i.e., $r_{sm} > -c_m/c_r$). The direction of selection for manipulation changes at the critical resistance probability

$$q^* = \frac{M_0}{M}. (9)$$

The model dynamics are analyzed in appendix B.

Results

Coevolution of Manipulation and Resistance

Generally, the system evolves either to a state where manipulation is established and resistance disappears (p = 1, q = 0) or to a state where manipulation disappears (p = 0). Under certain conditions, there is also the possibility that manipulation is established but its effect is canceled by complete resistance (p = 1, q = 1).

Necessary (but not sufficient) conditions for the evolution of manipulated behavior (p = 1, q = 0) are that (1) resistance to manipulation is not favored by selection, and (2) manipulation is favored when resistance is absent. In terms of our model, the first condition translates into inequality

$$br_{rs} + c_r > c_a; (10a)$$

that is, the indirect fitness effect to manipulated individuals (br_{ts}) and the cost of resistance (c_r) have to be sufficiently high relative to the cost of acquiescence (c_a) . The second condition translates into inequality

$$br_{tm} > c_{a}r_{sm} + c_{m}. \tag{10b}$$

That is, the direct or indirect fitness effect to manipulators (br_{tm}) via their relatedness to the targets of manipulated behavior must be greater than the indirect cost to manipulators via their relatedness to acquiescing individuals and the direct cost of manipulation (c_m) . If conditions (10) are not satisfied simultaneously, the population generally evolves to a state in which manipulation disappears (p = 0). These conditions are less likely to be satisfied if the cost of acquiescence (c_a) and manipulation (c_m) are high and/or the effect of manipulation on targets (|b|)and the cost of resistance (c_r) are low. It is possible that both dynamic outcomes—the evolution of manipulated behavior (p = 1, q = 0) and the disappearance of manipulation (p = 0)—are observed for the same sets of parameter values depending on initial conditions. Specifically, even if conditions (10) are satisfied, manipulation can still disappear if initial levels of resistance are high enough. The additional condition for the outcome of manipulated behavior (p = 1, q = 0) when $r_{sm} > -c_m/c_r$ is that

$$q_0 < q^* + p_0 u, (11)$$

where $u = [-v_a k_s R/(v_p k_m M)]^{1/2}$, which measures the rate of change in acquiescence relative to the rate of change in selection for manipulation. The quantities p_0 and q_0 denote the initial manipulation and resistance probabilities. Condition (11) states that for manipulated behavior to be obtained when $r_{sm} > -c_{\rm m}/c_{\rm r}$, resistance must be initially sufficiently small.

Figure 2 illustrates these dynamics. In the left column, where manipulation is not favored in the absence of resistance $(M_0 < 0)$, manipulation disappears. In the right column, if resistance is favored (R > 0), manipulation disappears as well. Yet in the right column, if acquiescence is favored (R < 0), manipulated behavior is obtained if resistance is initially small (gray area); if it is large, manipulation disappears. Figure 2 also describes the dynamics when $r_{sm} = -c_{\rm m}/c_{\rm r}$. In such a case, the dashed line $q^* =$ 1, which makes the line q = 1 stable when resistance is favored (R > 0).

The only exception to the outcomes described above is the establishment of manipulation (p = 1) in spite of complete resistance (q = 1). This outcome can happen when resistance is favored (inequality [10a] is not satisfied)

$$r_{\rm cm} < -c_{\rm m}/c_{\rm r}.\tag{12}$$

The latter inequality requires negative relatedness of manipulators toward subjects of manipulation. Such negative relatedness can arise, for instance, when a manipulating parasite (m) is less genetically related to its manipulated host (s) than to the targets (t) of the manipulated behavior (Lehmann et al. 2006; West and Gardner 2010). It is pos-

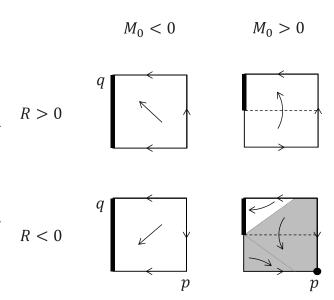


Figure 2: Coevolutionary dynamics of manipulation and resistance when $r_{sm} > -c_m/c_r$ (hence, $M_0 < M$). Columns correspond to the sign of the selection gradient for manipulation without resistance (M_0) . Rows correspond to the sign of the selection gradient for resistance (R). The direction of selection for manipulation changes at the horizontal dashed line (q^*) . The arrows indicate the direction of evolutionary change for manipulation (p) and resistance (q) (the arrows at the boundaries indicate the partial change with respect to the direction of the boundary). Stable equilibrium points and lines are in thick strokes.

sible that the outcomes of full manipulation and resistance (p = q = 1) and of the disappearance of manipulation (p = 0) are observed for the same sets of parameter values depending on initial conditions. Specifically, if manipulation is disfavored when resistance is absent (i.e., condition [10b] is violated), manipulation increases only if the initial levels of resistance are high enough. This result may seem counterintuitive, but it arises because manipulators indirectly benefit from harming their subjects of manipulation. This indirect benefit is larger if the subject of manipulation resists and, thus, pays the costs of resistance. In this case, manipulation is favored even if the manipulated behavior is canceled by resistance. Figure 3 illustrates these dynamics. In the left column, manipulation is not favored in the absence of resistance $(M_0 < 0)$, but it becomes favored if resistance is favored (R > 0) and is large enough. When acquiescence is favored (R < 0)manipulation disappears. In the right column, when manipulation is favored $(M_0 > 0)$, sustained manipulation is canceled by resistance if resistance is favored (R > 0). If acquiescence is favored (R < 0) manipulated behavior is obtained (gray area).

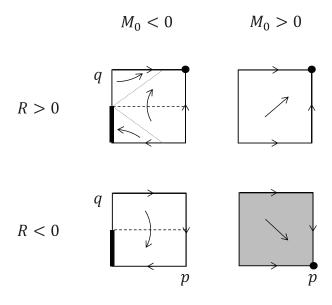


Figure 3: Coevolutionary dynamics of manipulation and resistance when $r_{sm} < -c_m/c_r$ (hence, $M_0 > M$). See the legend in figure 2 for explanation.

Comparison to Spontaneous Behavior

When a social behavior is socially triggered, it is difficult to determine whether or not it is manipulated if it could also be spontaneous (e.g., due to high relatedness between actors and recipients). In this section we use our model to yield a condition that may help infer whether or not a socially triggered behavior is manipulated (see Doncaster et al. 2013 for a similar objective). We compare the conditions for the evolution of manipulated behavior to those for nonmanipulated behavior; that is, behavior that is fully under control of the individuals expressing it. As stated above, we refer to nonmanipulated behavior as spontaneous behavior.

Let the probability φ that an individual expresses the same focal social behavior as before be now under entire control of this individual. Define φ in such a way that the fitness effect b to recipients is the same as for manipulated behavior. Let c_s be the cost to actors of this spontaneous social behavior $(c_s > 0)$. Spontaneous social behavior evolves when $br > c_s$ where r is the life-for-life relatedness of actor to recipient (Hamilton 1972; Frank 1998). We assume that the cost of spontaneous behavior (c_s) is approximately the same as the cost of acquiescence (c_a) ; i.e., $c_s \approx c_a$ and that relatedness for spontaneous behavior (r) is analogous to that of manipulated behavior (r) is analogous to that of manipulated behavior when less stringent conditions than spontaneous behavior when inequalities (10) hold and $br_{ts} < c_a$. This happens when

manipulation is favored in the absence of resistance (inequality [10b] holds) and the following condition holds:

$$0 < c_{\scriptscriptstyle a} - br_{\scriptscriptstyle ts} < c_{\scriptscriptstyle r}. \tag{13}$$

When the parameters involved in these inequalities can be measured, satisfaction of these conditions would suggest that the behavior is manipulated, provided that the assumptions of the model are approximately met. Condition (13) cannot be met if the cost of resistance $c_r = 0$, which makes it explicit that the advantage of manipulated behavior over spontaneous behavior in terms of its less stringent conditions to be favored is due to the cost of resistance.

This comparison also allows one to relate the notion of manipulation that we followed to another traditional notion of manipulation; that is, when the manipulated behavior goes against the fitness interests of the manipulated individual (Alexander 1974; Hughes et al. 2012). Although it is a matter of interpretation, manipulated behavior can be said to follow this notion when it is established but spontaneous behavior is not favored.

Hypothetical Example for Maternal Manipulation

We now illustrate our model by applying it to the evolution of eusociality via maternal manipulation. The relevant genetic variation for manipulation may be available to mothers due to the substantial maternal influence on offspring phenotype (Linksvayer and Wade 2005; Schwander et al. 2008; Russell and Lummaa 2009; Uller et al. 2009; Maestripieri and Mateo 2009). The evolution of maternal (or parental) manipulation has been studied from various perspectives, sometimes with an account of offspring's resistance (Alexander 1974; Michener and Brothers 1974; Trivers 1974; Charlesworth 1978; Charnov 1978; Parker and Macnair 1978; Stamps et al. 1978; Craig 1979; Emlen 1982; Vehrencamp 1983; Stubblefield and Charnov 1986; Kirkpatrick and Lande 1989; Ratnieks 1988; Pamilo 1991; Frank 1995; Moore et al. 1997; Wolf et al. 1999; Johnstone 2000; Crespi and Ragsdale 2000; Chapman 2003; Wenseleers et al. 2004; Shen and Reeve 2010; McGlothlin et al. 2010; Uller and Pen 2011). Our model integrates, extends, and generalizes various features of these studies. Here we only illustrate when our model would predict that a maternally triggered social behavior is manipulated. This inference has been particularly challenging because high relatednesses also allow for the behavior to be spontaneous (Bourke and Franks 1995).

Consider a sexual population in which mothers produce two broods. One or both parents provide parental care (e.g., provisioning or defense), and adult offspring disperse from the maternal site to mate and start a new site. Suppose that mothers can manipulate first-brood offspring to stay in the maternal site for a fraction of their adulthood. Acquiescing offspring stay, and may express parental care at the maternal site increasing fitness of the second-brood offspring. Resisting offspring disperse without delay. Manipulation may occur, for example, by disrupting offspring's development physiologically or psychologically, specifically, by feeding offspring poorly (Brand and Chapuisat 2012; Tibbetts et al. 2013) or by inducing stress via aggression (Young et al. 2006). How manipulation is executed affects the nature of costs and benefits. For instance, the cost of resistance would in principle be more substantial for differential feeding than for psychological manipulation (Metcalfe and Monaghan 2001), yet differential feeding might make poorly fed individuals able to help only in moderate amounts.

In this setting, the manipulator is the mother, the subjects of manipulation are first-brood offspring, and the targets of manipulated behavior are second-brood offspring. Assuming outbreeding, single mating, even sex ratios and no sex discrimination, the relevant relatednesses for either diploids or haplodiploids take the following values (Bulmer 1994): for first-brood offspring to secondbrood offspring $r_{ts} = 1/2$, for mother to first-brood offspring $r_{sm} = 1/2$, and for mother to second-brood offspring $r_{tm} = 1/2$. From condition (10b), it follows that when the benefit b is greater than $T_p = (c_m + c_a r_{sm})/r_{tm}$, manipulation is favored in the absence of resistance. From condition (10a), we have that when b is greater than $T_q = (c_a - c_r)/r_t$, acquiescence is favored. Similarly, when b is greater than $T_s = c_a/r_t$, spontaneous behavior is favored. Finally, from condition (11), if the initial resistance probability q_0 is smaller than $T_p^* = q^* + p_0 u$, then manipulated behavior is obtained when both acquiescence and manipulation in the absence of resistance are favored. Assume that manipulation is of little cost to the mother; in particular, of 10% the baseline fitness: $c_{\rm m}=0.1$. Suppose further that individuals staying in the maternal nest as adults entirely give up their reproduction (i.e., $c_a = 1$) and that manipulation is initially absent (i.e., p = 0). Figure 4A plots thresholds T_p , T_q , and T_s and shows a region in which manipulated behavior is obtained although spontaneous behavior is not favored (gray area), provided that resistance is initially below the thresholds T_p^* in figure 4B. In the gray region, manipulated behavior requires smaller benefits than spontaneous behavior. If, for a given system, parameters could be measured that fall in the gray region, this would suggest that the behavior is manipulated to the extent that the assumptions of the model hold.

Discussion

Many social behaviors are triggered by social partners. The social trigger may sometimes be the result of manipulation,

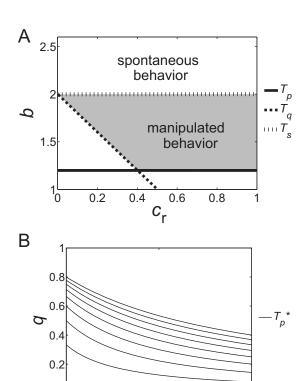


Figure 4: Illustration for maternally manipulated behavior. *A*, When the benefit *b* is greater than T_p , manipulation in the absence of resistance is favored; when *b* is greater than T_q , acquiescence is favored; and when *b* is greater than T_q , spontaneous behavior is favored. *B*, When the initial resistance probability q_0 is below T_p^* , manipulated behavior is obtained if both acquiescence and manipulation in the absence of resistance are favored. Parameter values are $c_a = 1$, $c_m = 0.1$, and $r_{ts} = r_{tm} = r_{sm} = 1/2$. For T_p^* , we let p = 0 and lines from bottom to top are for *b* from 1.3 to 2.

0.5

c_r

where a behavior is partly or completely under control of social partners. When this is the case, the evolution of resistance to manipulation may reduce or eliminate the manipulated behavior. Previous theoretical research has studied the evolution of manipulation and/or resistance for specific systems (Parker and Macnair 1979; Pagel et al. 1998; Robert et al. 1999; Reuter 2004; Wenseleers et al. 2004; Lion et al. 2006; Gandon et al. 2009; Kawatsu 2013). Here we have studied the coevolution of manipulation and resistance in a simple but general setting. We focused on manipulated behaviors that are performed entirely by the manipulated parties rather than on manipulated behaviors that are performed in concert between manipulated and manipulating parties. In our model, if acquiescence to manipulation is not favored (i.e., condition [10a] is violated), then manipulated behavior is eliminated. When acquiescence is favored, manipulated behavior can be established. It has been thought that the requirement of acquiescence, or consent, essentially makes manipulated behavior equivalent to spontaneous behavior (e.g., Hölldobler and Wilson 1990; Bourke and Franks 1995). We compared the conditions for the establishment of manipulated behavior with those for spontaneous behavior making use of a few assumptions. Such comparison showed that manipulated behavior can be established under less stringent conditions than spontaneous behavior. The comparison yielded an expression for the advantage of manipulated over spontaneous behavior (expression [13]) that may allow to infer whether an observed behavior is either manipulated or spontaneous when the assumptions of the model are approximately met. This approach can be modified to accommodate assumptions relevant to specific systems. The advantage of manipulated over spontaneous behavior is a consequence of conditional costs of resistance that do not apply to spontaneous behavior. Costs of resistance allow for manipulated behavior to evolve and be maintained with zero relatedness between actors and recipients despite positive costs (c_a, c_r) if resistance is costlier than acquiescence (inequality [10a]). This contrasts to spontaneous costly behavior, for which genetic or phenotypic relatedness between actor and recipient is required. Below we discuss the model and its applications.

As stated, we have considered manipulated behaviors that are expressed by the manipulated parties alone (e.g., helping rather than mating). We modeled this by taking as multiplicative the contribution of each party to trait expression (i.e., $\varphi = p(1 - q)$, where φ refers to the manipulated behavior, p is the contribution of the manipulating parties and 1 - q is the contribution of the manipulated parties). In this approach, the consent of manipulated individuals is required for the behavior to be expressed at all. This is relevant to cases in which the manipulated behavior is fully performed by an individual such as worker behaviors (Hölldobler and Wilson 1990). In contrast, other manipulated behaviors can be performed in concert between manipulating and manipulated parties (Arngvist and Rowe 2005). This is typically modeled by taking as additive the contribution of each party to trait expression (i.e., $\varphi = f(x - y)$, where the manipulated behavior φ is a function of the difference between manipulation effort x and the opposition to it y; e.g., Gavrilets 2000; Gavrilets et al. 2001; Reuter 2004; Frank and Crespi 2011). Manipulated behaviors with additive contribution of parties can always be expressed if manipulating parties try hard enough. The relevance of one or the other modeling approaches depends on the nature of the behavior that is being manipulated.

In our model, because of multiplicative contribution to trait expression, resistance must be initially sufficiently small (condition [11]) if manipulators' relatedness to subjects of manipulation is large enough $(r_{sm} > -c_{\rm m}/c_{\rm r})$. Initially small resistance may occur when a new manipulation strategy arises since there is no previous selection pressure for resistance to it. The requirement of small resistance is not necessary when manipulators' relatedness to subjects of manipulation is small enough $(r_{sm} \le -c_m/c_r)$ because with such relatedness values, manipulators are either unaffected by or indirectly benefit from resistance. We have made the simplifying assumption that costs are independent of manipulation and resistance probabilities. This is unrealistic because costs of manipulation and resistance may often be functions of manipulation and resistance probabilities (Reuter 2004); for instance, the more subjects an individual manipulates, the larger the cost of manipulation; or the more effective resistance is, the more resources are to be invested in it. In this case, the equilibria of manipulated behavior (p = 1, q = 0) and neutralized manipulated behavior (p = q = 1) will not correspond to full manipulation and no resistance, or to full manipulation and full resistance, but to partial manipulation with no resistance, or to partial manipulation and partial resistance, respectively. In addition, costs that are functions of manipulation or resistance can cause cycles of manipulation and resistance (Robert et al. 1999) because as resistance evolves high levels and eliminates manipulation, resistance becomes wasteful and diminishes, which starts a new cycle. Payoffs may also vary for other reasons. Costs and benefits vary as environmental conditions change in space and developmental or evolutionary time. Depending on how manipulation is executed, costs and benefits may be influenced by the manipulating and manipulated parties, and hence they can be subject to selection in conflicting ways. We have also made the standard assumption of constant additive genetic variances for both manipulation and resistance. In models with additive contribution to trait expression (Gavrilets 2000; Gavrilets et al. 2001) the magnitude of the genetic variances affects the outcome of the conflict because the speed of change is important, but in our model nonzero genetic variances can only change the basin of attraction towards either outcome.

The inclusive fitness effect of manipulation (eq. [6a]) depends on the evolving resistance probability (q). As a result, the Hamilton's rule for manipulation ($h_p > 0$) does not determine whether manipulated behavior is obtained in the long run even if payoffs are constant. The conditions for manipulated behavior regarding manipulation are (1) that the inclusive fitness effect of manipulation in the absence of resistance is positive ($M_0 > 0$) and (2), for $r_{sm} > -c_m/c_r$, that the inclusive fitness effect of manipulation plus its relative rate of increase with acquiescence is also positive ($h_p + Mpu > 0$; eq. [B1]). On the other hand, the inclusive fitness effect of acquiescence (eq. [6b]) is different from that of spontaneous behavior ($br - c_a$).

In particular, the direct fitness effect of acquiescence (i.e., $-(c_a - c_r)$) can be positive despite positive costs; that is, when resistance is costlier than acquiescence ($c_r > c_a$; Dawkins 1982; Pagel et al. 1998). This means that the "cost" term in the Hamilton's rule for acquiescence $(c_a - c_r)$ can be negative. In such a case, acquiescence is not altruistic in Hamilton's sense (West et al. 2006) and is favored even if relatedness of acquiescing subjects toward targets is zero. A negative "cost" is often referred to as a benefit in evolutionary parlance, but here it is only an extorted benefit that arises from acquiescence being less costly than resistance.

Although we have referred to manipulation, our model is relevant to a variety of mechanisms under other names: for example, coercion, punishment, and deception (Clutton-Brock and Parker 1995; Holland and Rice 1998; Cézilly and Thomas 2012); asymmetric interactions or control of dominants over subordinates (Maynard Smith and Parker 1976; Vehrencamp 1983; Johnstone 2000; Shen and Reeve 2010); and conformity biases of individuals in groups with particular customs (Richerson and Boyd 2005; Whiten et al. 2005). Some of these cases involve interactions among nonkin (Clutton-Brock 2009). Although manipulated behavior can be obtained with zero relatedness between subjects of manipulation and targets of the manipulated behavior, it is useful to keep in mind that the relatednesses involved in the model stem from correlation coefficients that do not necessarily imply kinship (Queller 1992a, 2011; Frank 2012).

Determining whether a socially triggered behavior is spontaneous or manipulated is less difficult when there is little possibility that it confers direct or indirect benefits (Hughes et al. 2012). In other cases, determining whether a behavior is spontaneous or manipulated is particularly challenging. We used the example of workers in eusocial taxa that may be spontaneous or manipulated helpers. In such cases, the inference of ancestrally high relatedness (Hughes et al. 2008) is of little help at discerning between these two sources of behavior because high relatedness can favor both spontaneous and manipulated behavior (inequality [10a]). The lack of perpetual arms races and the occurrence of honest signaling are sometimes taken as evidence against manipulation (Keller and Nonacs 1993; Keller 2009; Heinze and d'Ettorre 2009). However, if parties' contribution to trait expression is multiplicative, perpetual arms races need not occur as in our model above, and it is conceivable that manipulators may honestly signal components of inequality (10a) (e.g., b or c_r) in which case manipulated parties can be favored to attend the signal. In principle, subtle signaling such as drumming in wasps (Suryanarayanan et al. 2011) could be enough to deter individuals from developing into reproductives if it provides reliable information on the benefit to recipients or costly resistance. Deception and manipulation are not necessarily associated, and honest signaling may sometimes say little regarding whether or not a behavior is the result of manipulation.

Our analysis suggests a way in which inference regarding the above sources of behavior could be made. Although inequality (13) offers a condition for manipulated rather than spontaneous behavior to be expected, it is based on assumptions that are not applicable to particular systems; in particular, our assumption of constant costs. Our approach can be modified to incorporate relevant details. On the other hand, the nature of costs impose restrictions on the evolution of manipulated behavior that do not apply to spontaneous behavior thereby allowing for further distinction between the two. While the expectation of manipulated behavior would depend on how manipulation is exerted, the expectation of spontaneous behavior would not similarly vary with how it is triggered. The fact that the typical modes of helping among primitively eusocial taxa involve differential feeding or dominance interactions appears consistent with manipulated behavior in that there seems to be less reason for spontaneous behavior to be associated with these specific forms of social triggering.

Acknowledgments

We thank J. Auerbach, G. Burghardt, M. Chapuisat, S. Frank, I. Juric, L. Keller, R. Lande, D. McCandlish, B. O'Meara, S. Riechert, K. Rooker, A. Russell, P. Shah, and X. Thibert-Plante for discussion or comments on various versions of the manuscript. Comments by the editor, associate editor, and a reviewer greatly improved the manuscript. Numerical simulations conducive to the results reported here were run in the Newton computer cluster at the University of Tennessee, Knoxville. This work benefited from interaction with participants of the Complex Systems Summer School 2009 at the Santa Fe Institute and with participants of the working group "Large-scale demographic, network, and behavioral trait analyses of sociality" held at the National Evolutionary Synthesis Center (NESCent). Support for this project was provided by the Department of Ecology and Evolutionary Biology at the University of Tennessee, Knoxville. M.G.F. was financially supported by a graduate research assistantship from the National Institute for Mathematical and Biological Synthesis (NIMBioS). NIMBioS is sponsored by the National Science Foundation, the US Department of Homeland Security, and the US Department of Agriculture through National Science Foundation award EF-0832858, with additional support from the University of Tennessee, Knoxville.

APPENDIX A

Dynamic Equations

In order to determine the evolutionary change of manipulation p and resistance q, consider a set of predictors (e.g., genetic loci) that specify how much of each trait is expressed by an individual. Let x_{ij} be the amount of predictor i for trait j (= p, q) in a given individual. For instance, if x_{ii} is the number of alleles at locus i contributing to trait expression, then for diploids $x_{ii} = 0, 1, 2$ if the individual has noncontributing alleles, one contributing allele, or two contributing alleles, respectively. Let β_{ii} be the partial regression coefficient of trait j on predictors x_{ii} across individuals. The sum $g_i = \sum_i \beta_{ii} x_{ii}$ is the additive effect of predictors, or breeding value, for trait *j* in a given individual. Assume that these additive effects are approximately constant in time (e.g., if there is little genetic variance and the trait changes by small amounts) and across states. Then, the evolutionary change in trait j is given by $dj/d\theta = v_i \partial w/\partial g_i$ evaluated at the population-average j (Frank 1997), where v_i is the variance of breeding value g, or additive genetic variance for trait j across individuals. For simplicity, we abuse the notation and write p and q for their population averages.

Life-for-life relatednesses are defined in terms of regression relatednesses (Hamilton 1972; Bulmer 1994). A regression relatedness is the regression coefficient of recipient's breeding value on actor's breeding value. For manipulation (eq. [5a]) the actors are manipulators (m) while for resistance (eq. [5b]) the actors are subjects (s). The state the focal individual is in gives the recipient state. We make the standard simplifying assumption of a 1:1 relationship of breeding value to phenotype. Thus, $dp/dg_p = \rho_{mm} = 1$ is the regression relatedness of manipulators toward themselves, $dP/dg_p = \rho_{sm}$ is that of manipulators toward reachable subjects, and $d\Pi/dg_p = \rho_{tm}$ is that of manipulators toward targets. Similarly, $dq/dg_q =$ $\rho_{ss} = 1$ is the regression relatedness of subjects toward themselves, while $dQ/dg_q = \rho_{ts}$ is the regression relatedness of subjects toward targets. Life-for-life relatednesses are obtained when regression relatednesses are weighted by recipient-to-actor reproductive values. That is, $r_{ii} =$ $\rho_{ii}k_i/k_i$.

APPENDIX B

Analysis

Assume first that $p \neq 0$, so that some manipulation is present. Then equation (6b) tells us that if R < 0, then resistance disappears $(q \rightarrow 0)$. Once $q \approx 0$, the selection gradient $h_p \approx M_0$, so that manipulation p evolves to 1 or 0 depending on whether M_0 is positive or negative. If

R > 0, then complete resistance evolves $(q \to 1)$. Once, $q \approx 1$, the selection gradient $h_p \approx M_0 - M$, so that manipulation p evolves to 1 or 0 depending on whether $M_0 - M$ is positive or negative. There are thus four cases to consider.

- If $q \to 0$ and R < 0, $M_0 > 0$, then the system evolves to p = 1, q = 0.
- If $q \to 0$ and R < 0, $M_0 < 0$, then the system evolves to p = 0.
- If $q \to 1$ and R > 0, $M_0 M > 0$, then the system evolves to p = 1, q = 1.
- If $q \to 1$ and R > 0, $M_0 M < 0$, then the system evolves to p = 0.

To complete the analysis we need to consider the model behavior along the line p = 0. If $q^* < 0$ or $q^* > 1$, then the sign of h_p does not depend on the value of q and the above analysis extends to the area of the phase plane where $p \approx 0$. If $0 < q^* < 1$, then the sign of h_p as a function of q changes as q crosses q^* . This implies that the border p = 0 of the phase plane will include a locally stable and a locally unstable segments separated by q^* . Therefore depending on initial conditions some trajectories will evolve toward the p = 0 line even when there are locally stable equilibria at p = 1, q = 0 or p = 1, q = 1.

The line delimiting the basin of attraction is obtained from the eigenvectors of the Jacobian of system (5) evaluated at the equilibrium $(p, q) = (0, q^*)$. These eigenvectors define the lines $q = q^* \pm pu$. Convergence to the equilibrium p = 1, q = 0 thus requires that the initial levels of resistance are $q < q^* + pu$, where $u = [-v_q k_s R/(v_p k_m M)]^{1/2}$ (gray region in fig. 2). The inequality $q < q^* + pu$ can be rearranged into

$$h_p + Mpu > 0, (B1)$$

which states that, when $r_{sm} > -c_{\rm m}/c_{\rm r}$, for manipulated behavior, the inclusive fitness effect for manipulation (h_p) plus its relative rate of increase with acquiescence (Mpu) must be positive.

Literature Cited

Abbott, D. H. 1984. Behavioral and physiological suppression of fertility in subordinate marmoset monkeys. American Journal of Primatology 6:169–186.

Adamo, S. A. 2013. Parasites: evolution's neurobiologists. Journal of Experimental Biology 216:3–10.

Adamo, S. A., and J. P. Webster, eds. 2013. Neural parasitology: how parasites manipulate host behaviour. Journal of Experimental Biology 216:1–160.

Alexander, R. D. 1974. The evolution of social behavior. Annual Review of Ecology and Systematics 5:323–383.

Alexander, R. D., K. M. Noonan, and B. J. Crespi. 1991. The evolution of eusociality. Pages 3–44 in P. W. Sherman, J. U. M. Jarvis, and R. D. Alexander, eds. The biology of the naked mole rat. Princeton University Press, Princeton, NJ.

- Arnqvist, G., and L. Rowe. 2005. Sexual conflict. Princeton University Press, Princeton, NJ.
- Bennett, N. C., J. U. M. Jarvis, R. P. Millar, H. Sasano, and K. V. Ntshinga. 1994. Reproductive suppression in eusocial Cryptomys darnavensis colonies: socially-induced infertility in females. Journal of Zoology 233:617-630.
- Blick, J. 1977. Selection for traits which lower individual reproduction. Journal of Theoretical Biology 67:597–601.
- Bourke, A. F. G., and N. R. Franks. 1995. Social evolution in ants. Princeton University Press, Princeton, NJ.
- Bradbury, J. W., and S. L. Vehrencamp. 2011. Principles of animal communication. 2nd ed. Sinauer, Sunderland, MA.
- Brand, N., and M. Chapuisat. 2012. Born to be bee, fed to be worker? the caste system of a primitively eusocial insect. Frontiers in Zoology 9:35.
- Bulmer, M. 1994. Theoretical evolutionary ecology. Sinauer, Sunderland, MA.
- Byrne, R., and A. Whitten, eds. 1988. Machiavellian intelligence. Oxford University Press, Oxford.
- Carter, C. S., L. L. Getz, and M. Cohen-Parsons. 1986. Relationships between social organization and behavioral endocrinology in a monogamous mammal. Advances in the Study of Behavior 16: 109-145.
- Cézilly, F., and F. Thomas. 2012. Behavioral manipulation outside the world of parasites. Pages 198-212 in D. P. Hughes, J. Brodeur, and F. Thomas, eds. Host manipulation by parasites. Oxford University Press, Oxford.
- Chapman, T. W. 2003. An inclusive fitness-based exploration of the origin of soldiers: the roles of sex ratio, inbreeding, and soldier reproduction. Journal of Insect Behavior16:481-501.
- Charlesworth, B. 1978. Some models of the evolution of altruistic behaviour between siblings. Journal of Theoretical Biology 72:297-
- Charnov, E. L. 1978. Evolution of eusocial behavior: offspring choice or parental parasitism? Journal of Theoretical Biology 75:451–465.
- Clutton-Brock, T. H. 2009. Cooperation between non-kin in animal societies. Nature 462:51-57.
- Clutton-Brock, T. H., and G. A. Parker. 1995. Punishment in animal societies. Nature 373:209-216.
- Craig, R. 1979. Parental manipulation, kin selection, and the evolution of altruism. Evolution 33:319-334.
- Crespi, B. J., and J. E. Ragsdale. 2000. A skew model for the evolution of sociality via manipulation: why it is better to be feared than loved. Proceedings of the Royal Society B: Biological Sciences 267: 821-828.
- Dawkins, R. 1982. The extended phenotype. Oxford University Press, Oxford.
- Dawkins, R., and J. R. Krebs. 1978. Animal signals: information or manipulation? Pages 282-309 in J. R. Krebs and N. B. Davies, eds. Behavioural ecology. Blackwell Scientific, Oxford.
- de Velde, W. V., G. Zehirov, A. Szatmari, M. Debreczeny, H. Ishihara Z. Kevei, A. Farkas, et al. 2010. Plant peptides govern terminal differentiation of bacteria in symbiosis. Science 327:1122-1126.
- de Waal, F. 1998. Chimpanzee politics. 2nd ed. Johns Hopkins University Press, Baltimore, MD.
- Doncaster, C. P., A. Jackson, and R. A. Watson. 2013. Manipulated into giving: when parasitism drives apparent or incidental altruism. Proceedings of the Royal Society B: Biological Sciences 280, doi: 10.1098/rspb.2013.0108.

- Emlen, S. T. 1982. The evolution of helping. II. The role of behavioral conflict. American Naturalist 119:40-53.
- Extavour, C. G., and M. Akam. 2003. Mechanisms of germ cell specification across the metazoans: epigenesis and preformation. Development 130:5869-5884.
- Fletcher, J. A., and M. Zwick. 2006. Unifying the theories of inclusive fitness and reciprocal altruism. American Naturalist 168:252-262.
- Frank, S. A. 1995. Mutual policing and repression of competition in the evolution of cooperative groups. Nature 377:520-522.
- -. 1997. Multivariate analysis of correlated selection and kin selection, with an ESS maximization method. Journal of Theoretical Biology 189:307-316.
- 1998. Foundations of social evolution. Princeton University Press, Princeton NJ.
- . 2012. Natural selection. III. Selection versus transmission and the levels of selection. Journal of Evolutionary Biology 25: 227-243.
- Frank, S. A., and B. J. Crespi. 2011. Pathology from evolutionary conflict, with a theory of X chromosome versus autosome conflict over sexually antagonistic traits. Proceedings of the National Academy of Sciences of the USA108(suppl. 2):10886-10893.
- French, J. A., D. H. Abbott, and C. S. Snowdown. 1984. The effect of social environment on estrogen, scent marking, and sociosexual behavior in tamarins. American Journal of Primatology 6:155-167.
- Gandon, S., J. Varaldi, F. Fleury, and A. Rivero. 2009. Evolution and manipulation of parasitoid egg load. Evolution 63:2974-2984.
- Gardner, A., and S. A. West. 2004. Spite and the scale of competition. Journal of Evolutionary Biology 17:1195-1203.
- Gavrilets, S. 2000. Rapid evolution of reproductive barriers driven by sexual conflict. Nature 403:886-889.
- Gavrilets, S., G. Arnqvist, and U. Friberg. 2001. The evolution of female mate choice by sexual conflict. Proceedings of the Royal Society B: Biological Sciences 268:531-539.
- Genung, M., J. Bailey, and J. Schweitzer. 2013. The afterlife of interspecific indirect genetic effects: genotype interactions alter litter quality with consequences for decomposition and nutrient dynamics. PLoS ONE 8:e53718.
- Grafen, A. 1984. Natural selection, kin selection and group selection. Pages 62-84 in J. R. Krebs and N. B. Davies, eds. Behavioural ecology. 2nd ed. Blackwell Scientific, Oxford.
- Gregor, T., K. Fujimoto, N. Masaki, and S. Sawai. 2010. The onset of collective behavior in social amoebae. Science 328:1021-1025.
- Hamilton, W. D. 1964. The genetical evolution of social behaviour I. Journal of Theoretical Biology 7:1-16.
- -. 1970. Selfish and spiteful behavior in an evolutionary model. Nature 228:1218-1220.
- -. 1972. Altruism and related phenomena, mainly in social insects. Annual Review of Ecology, Evolution, and Systematics 3: 193-232.
- -. 1975. Innate social aptitudes of man: an approach from evolutionary genetics. Pages 133-155 in R. Fox, ed. Biosocial anthropology. Wiley, New York.
- Hanus, R., V. Vrkoslav, I. Hrdý, J. Cvačka, and J. Šobotnk. 2010. Beyond cuticular hydrocarbons: evidence of proteinaceous secretion specific to termite kings and queens. Proceedings of the Royal Society B: Biological Sciences 277:995-1002.
- Harpending, H. C. 1979. The population genetics of interactions. American Naturalist 113:622-630.
- Heinze, J., and P. d'Ettorre. 2009. Honest and dishonest commu-

- nication in social Hymenoptera. Journal of Experimental Biology 212:1775–1779.
- Holland, B., and W. R. Rice. 1998. Chase away sexual selection: antagonistic seduction versus resistance. Evolution 52:1–7.
- Hölldobler, B., and E. O. Wilson. 1990. The ants. Belknap, Cambridge, MA.
- Hoover, J. P., and S. K. Robinson. 2007. Retaliatory mafia behavior by a parasitic cowbird favors host acceptance of parasitic eggs. Proceedings of the National Academy of Sciences of the USA 104: 4479–4483.
- Hughes, D. P., J. Brodeur, and F. Thomas, eds. 2012. Host manipulation by parasites. Oxford University Press, Oxford.
- Hughes, W. O. H., B. P. Oldroyd, M. Beekman, and F. L. W. Ratnieks. 2008. Ancestral monogamy shows kin selection is key to the evolution of eusociality. Science 320:1213–1216.
- Johnstone, R. A. 2000. Models of reproductive skew: a review and synthesis. Ethology 106:5–26.
- Kamakura, M. 2011. Royalactin induces queen differentiation in honeybees. Nature 473:478–483.
- Kamiya, T., and R. Poulin. 2013. Behavioural plasticity of social trematodes depends upon social context. Biology Letters 9, doi:10.1098/ rsbl.2012.1027.
- Kawatsu, K. 2013. Sexually antagonistic coevolution for sexual harassment can act as a barrier to further invasions by parthenogenesis. American Naturalist 181:223–234.
- Keller, L. 2009. Adaptation and the genetics of social behaviour. Philosophical Transactions of the Royal Society B: Biological Sciences 364:3209–3216.
- Keller, L., and P. Nonacs. 1993. The role of queen pheromones in social insects: queen control or queen signal? Animal Behavior 45: 787–794.
- Kirkpatrick, M., and R. Lande. 1989. The evolution of maternal characters. Evolution 43:485–503.
- Koyama, S., and S. Kamimura. 2000. Influence of social dominance and female odor on the sperm activity of male mice. Physiology and Behavior 71:415–422.
- Krebs, J. R., and R. Dawkins. 1984. Animal signals: mind-reading and manipulation. Pages 380–402 in J. R. Krebs and N. B. Davies, eds. Behavioural ecology. 2nd ed. Blackwell Scientific, Oxford.
- Kustan, J. M., K. P. Maruska, and R. D. Fernald. 2012. Subordinate male cichlids retain reproductive competence during social suppression. Proceedings of the Royal Society B: Biological Sciences 279:434–443.
- Lehmann, L., K. Bargum, and M. Reuter. 2006. An evolutionary analysis of the relationship between spite and altruism. Journal of Evolutionary Biology 2006:1507–1516.
- Linksvayer, T. A., and M. J. Wade. 2005. The evolutionary origin and elaboration of sociality in the aculeate hymenoptera: maternal effects, sibsocial effects, and heterochrony. Quarterly Review of Biology 80:317–336.
- Lion, S., M. van Baalen, and W. G. Wilson. 2006. The evolution of parasite manipulation of host dispersal. Proceedings of the Royal Society B: Biological Sciences 273:1063–1071.
- López, D., H. Vlamakis, R. Losick, and R. Kolter. 2009. Paracrine signaling in a bacterium. Genes and Development 23:1631–1638.
- Macnair, M. R., and G. A. Parker. 1978. Models of parent-offspring conflict. II. Promiscuity. Animal Behavior 26:111–122.
- . 1979. Models of parent-offspring conflict. III. Intra-brood conflict. Animal Behavior 27:1202–1209.

- Maestripieri, D., and J. M. Mateo, eds. 2009. Maternal effects in mammals. University of Chicago Press, Chicago.
- Maynard Smith, J., and G. A. Parker. 1976. The logic of asymmetric contests. Animal Behavior 24:159–175.
- McGlothlin, J. W., A. J. Moore, J. B. Wolf, and E. D. Brodie III. 2010. Interacting phenotypes and the evolutionary process. III. Social evolution. Evolution 64:2558–2574.
- Metcalfe, N. B., and P. Monaghan. 2001. Compensation for a bad start: grow now, pay later? Trends in Ecology and Evolution 16: 254–260.
- Michener, C. D., and D. J. Brothers. 1974. Were workers of eusocial Hymenoptera initially altruistic or oppressed? Proceedings of the National Academy of Sciences of the USA 71:671–674.
- Moore, A. J., E. D. Brodie III, and J. B. Wolf. 1997. Interacting phenotypes and the evolutionary process: I. Direct and indirect genetic effects of social interactions. Evolution 51:1352–1362.
- Moore, J. 2002. Parasites and the behavior of animals. Oxford University Press, New York.
- Nowak, M. A. 2006. Five rules for the evolution of cooperation. Science 314:1560–1563.
- O'Donnell, S. 1998. Reproductive caste determination in eusocial wasps (Hymenoptera: Vespidae). Annual Review of Entomology 43:323–346.
- Oster, G. F., and E. O. Wilson. 1978. Caste and ecology in the social insects. Princeton University Press, Princeton, NJ.
- Pagel, M., A. P. Møller, and A. Pomiankowski. 1998. Reduced parasitism by retaliatory cuckoos selects for hosts that rear cuckoo nestlings. Behavioral Ecology 9:566–572.
- Pamilo, P. 1991. Evolution of the sterile caste. Journal of Theoretical Biology 149:75–95.
- Parker, G. A. 1985. Models of parent-offspring conflict. V. Effects of the behaviour of the two parents. Animal Behavior 33:519–533.
- Parker, G. A., and M. R. Macnair. 1978. Models of parent-offspring conflict. I. Monogamy. Animal Behavior 26:97–110.
- . 1979. Models of parent-offspring conflict. IV. Suppression: evolutionary retaliation by the parent. Animal Behavior 27:1210– 1235.
- Pera, M. F., and P. P. L. Tam. 2010. Extrinsic regulation of pluripotent stem cells. Nature 465:713–720.
- Perry, S., and J. H. Manson. 2008. Manipulative monkeys: the capuchins of Lomas Barbudal. Harvard University Press, Cambridge, MA.
- Poelman, E. H., M. Bruinsma, F. Zhu, B. T. Weldegergis, A. E. Boursault, Y. Jongema, J. J. A. van Loon, L. E. M. Vet, J. A. Harvey, and M. Dicke. 2012. Hyperparasitoids use herbivore-induced plant volatiles to locate their parasitoid host. PLoS Biology 10:e1001435.
- Poulin, R. 1994. The evolution of parasite manipulation of host behaviour: a theoretical analysis. Parasitology 109(suppl. S1):S109– S118.
- Price, G. R. 1970. Selection and covariance. Nature 227:520-521.
- Queller, D. C. 1985. Kinship, reciprocity and synergism in the evolution of social behaviour. Nature 318:366–367.
- ——. 1992b. Quantitative genetics, inclusive fitness, and group selection. American Naturalist 139:540–558.
- 2011. Expanded social fitness and Hamilton's rule for kin, kith, and kind. Proceedings of the National Academy of Sciences of the USA 108(suppl. 2):10792–10799, doi:10.1073/pnas.1100298108.

- Ramaswamy, K., C. Peeters, S. P. Yuvana, T. Varghese, H. D. Pradeep, V. Dietemann, V. Karpakakunjaram, M. Cobb, and R. Gadagkar. 2004. Social mutilation in the ponerine ant Diacamma: cues originate in the victims. Insectes Sociaux 51:410-413.
- Ratnieks, F. L. W. 1988. Reproductive harmony via mutual policing by workers in eusocial Hymenoptera. American Naturalist 132:
- Reuter, M., K. R. Helms, L. Lehmann, and L. Keller. 2004. Effects of brood manipulation costs on optimal sex allocation in social Hymenoptera. American Naturalist 164:E73-E82.
- Richerson, P. J., and R. Boyd. 2005. Not by genes alone. University of Chicago Press, Chicago.
- Robert, M., G. Sorci, A. P. Møller, M. E. Hochberg, A. Pomiankowski, and M. Pagel. 1999. Retaliatory cuckoos and the evolution of host resistance to brood parasites. Animal Behavior 58:817-824.
- Rood, J. P. 1980. Mating relationships and breeding suppression in the dwarf mongoose. Animal Behavior 28:143-150.
- Russell, A. F., and V. Lummaa. 2009. Maternal effects in cooperative breeders: from hymenopterans to humans. Philosophical Transactions of the Royal Society B: Biological Sciences 364:1143-1167.
- Schwander, T., J.-Y. Humbert, C. S. Brent, S. Helms Cahan, L. Chapuis, E. Renai, and L. Keller. 2008. Maternal effect on female caste determination in a social insect. Current Biology 18:265-269.
- Schwander, T., N. Lo, M. Beekman, B. P. Oldroyd, and L. Keller. 2010. Nature versus nurture in social insect caste differentiation. Trends in Ecology and Evolution 25:275-282.
- Shen, S.-F., and H. K. Reeve. 2010. Reproductive skew theory unified: the general bordered tug-of-war model. Journal of Theoretical Biology 263:1-12.
- Sherman, P. W., J. Jarvis, and R. D. Alexander, eds. 1991. The biology of the naked mole rat. Princeton University Press, Princeton, NJ.
- Smith, A. R., M. A. Seid, L. C. Jiménez, and W. T. Wcislo. 2010a. Socially induced brain development in a facultatively eusocial sweat bee Megalopta genalis (Halictidae). Proceedings of the Royal Society B: Biological Sciences 277:2157-2163.
- Smith, M. S., I. Milton, and M. R. Strand. 2010b. Phenotypically plastic traits regulate caste formation and soldier function in polyembryonic wasps. Journal of Evolutionary Biology 23:2677-2684.
- Stamps, J. A., R. A. Metcalf, and V. V. Krishnan. 1978. A genetic analysis of parent-offspring conflict. Behavioral Ecology and Sociobiology 3:369-392.
- Stubblefield, J. W., and E. L. Charnov. 1986. Some conceptual issues in the origin of eusociality. Heredity 57:181-187.
- Suryanarayanan, S., J. C. Hermanson, and R. L. Jeanne. 2011. A mechanical signal biases caste development in a social wasp. Current Biology 21:231-235.
- Taylor, P. D., and S. A. Frank. 1996. How to make a kin selection model. Journal of Theoretical Biology 180:27-37.
- Tibbetts, E. A., A. Mettler, and K. Donajkowski. 2013. Nutritiondependent fertility response to juvenile hormone in non-social Euodynerus foraminatus wasps and the evolutionary origin of sociality. Journal of Insect Physiology 59:339-344.

- Trivers, R. 2011. The folly of fools. Basic, New York.
- Trivers, R. L. 1974. Parent-offspring conflict. American Zoologist 14: 249-264.
- Uller, T., and I. Pen. 2011. A theoretical model of the evolution of maternal effects under parent-offspring conflict. Evolution 65:
- Uller, T., E. Wapstra, and A. V. Badyaev, eds. 2009. Evolution of parental effects: conceptual issues and empirical patterns. Philosophical Transactions of the Royal Society B: Biological Sciences
- Vehrencamp, S. L. 1983. A model for the evolution of despotic versus egalitarian societies. Animal Behavior 31:667-682.
- Wang, D., J. Griffitts, C. Starker, E. Fedorova, E. Limpens, S. Ivanov, T. Bisseling, and S. Long. 2010. A nodule-specific protein secretory pathway required for nitrogen-fixing symbiosis. Science 327:1126-
- Wasser, S. K., and D. P. Barash. 1983. Reproductive suppression among female mammals: implications for biomedicine and sexual selection theory. Quarterly Review of Biology 58:513-538.
- Wenseleers, T., A. G. Hart, and F. L. W. Ratnieks. 2004. When resistance is useless: policing and the evolution of reproductive acquiescence in insect societies. American Naturalist 164:E154–E167.
- West, S. A., and A. Gardner. 2010. Altruism, spite, and greenbeards. Science 327:1341-1344.
- West, S. A., A. Gardner, and A. S. Griffin. 2006. Altruism. Current Biology 16:R482-R483.
- West Eberhard, M. J. 1975. The evolution of social behavior by kin selection. Quarterly Review of Biology 50:1-33.
- Wheeler, D. E. 1986. Developmental and physiological determinants of caste in social Hymenoptera: evolutionary implications. American Naturalist 128:13-34.
- Whiten, A., V. Horner, and F. B. M. de Waal. 2005. Conformity to cultural norms of tool use in chimpanzees. Nature 437:737-740.
- Wolf, J. B., E. D. Brodie III, J. M. Cheverud, A. J. Moore, and M. J. Wade. 1998. Evolutionary consequences of indirect genetic effects. Trends in Ecology and Evolution 13:64-69.
- Wolf, J. B., E. D. Brodie III, and A. J. Moore. 1999. Interacting phenotypes and the evolutionary process. II. Selection resulting from social interactions. American Naturalist 153:254-266.
- Yamamura, N., and M. Higashi. 1992. An evolutionary theory of conflict resolution between relatives: altruism, manipulation, compromise. Evolution 46:1236-1239.
- Young, A. J., A. A. Carlson, S. L. Monfort, A. F. Russell, N. C. Bennett, and T. Clutton-Brock. 2006. Stress and the suppression of subordinate reproduction in cooperatively breeding meerkats. Proceedings of the National Academy of Sciences of the USA 103: 12005-12010.

Associate Editor: Andy Gardner Editor: Troy Day